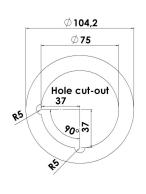


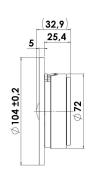
# DISCOVERY

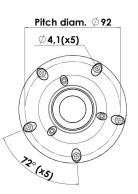
### **TWEETER**

### D2604/830000

The Discovery series offer traditional design, superior sound, a solid construction, and a wide range of variants. Combining these elements - plus a wealth of technical features and finesses - it gives our customers the possibility of acquiring a tailor-made Scan-Speak solution with very good performance at a reasonable low price point!









#### **KEY FEATURES:**

- High sensitivity 92dB
- · Low Resonance Frequency 630Hz
- · Wide Dispersion

#### T-S Parameters

Resonance frequency [fs]	630 Hz
Mechanical Q factor [Qms]	3.46
Electrical Q factor [Qes]	1.02
Total Q factor [Qts]	0.79
Force factor [BI]	2.2 Tm
Mechanical resistance [Rms]	0.48 kg/s
Moving mass [Mms]	0.42 g
Compliance [Cms]	0.15 mm/N
Effective diaph. diameter [D]	32 mm
Effective diaph. diameter [D] Effective piston area [Sd]	32 mm 8 cm <sup>2</sup>
Effective piston area [Sd]	8 cm <sup>2</sup>
Effective piston area [Sd] Equivalent volume [Vas]	8 cm <sup>2</sup>
Effective piston area [Sd] Equivalent volume [Vas] Sensitivity (2.83V/1m)	8 cm <sup>2</sup> 0.01 l 92.1 dB

#### Notes:

IEC specs. refer to IEC 60268-5 third edition. All Scan-Speak products are RoHS compliant. Data are subject to change without notice. Datasheet updated: January 17, 2019.

- Extended Frequency to Above 30KHz
- · Low Distortion
- · Textile Diaphragm, Wide Surround

#### **Electrical Data**

Nominal impedance [Zn]	4 Ω
Minimum impedance [Zmin]	3.7 Ω
Maximum impedance [Zo]	12.3 Ω
DC resistance [Re]	2.8 Ω
Voice coil inductance [Le]	0.04 mH

#### **Power Handling**

100h RMS noise test (IEC 17.1)*	100 W
Long-term max power (IEC 17.3)*	240 W
*Filter: 2. order HP Butterworth, 2.5 kHz	

#### Voice Coil & Magnet Data

Voice coil diameter	26 mm
Voice coil height	2 mm
Voice coil layers	2
Height of gap	2.5 mm
Linear excursion	± 0.3 mm
Max mech. excursion	± 1.6 mm
Unit weight	0.5 ka

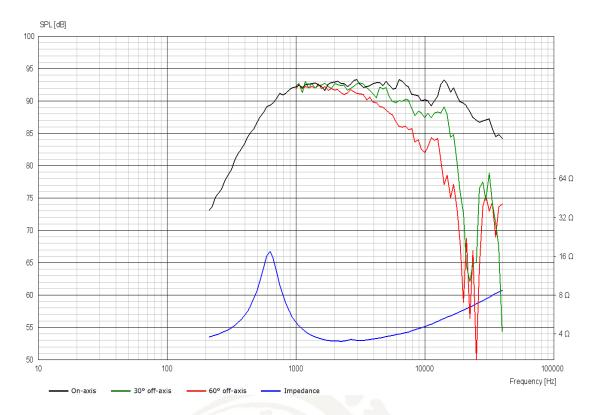




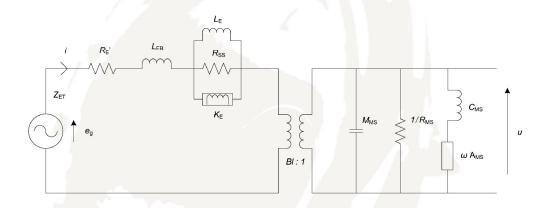


## **TWEETER**

# D2604/830000



# Advanced Parameters (Preliminary)



Electrical data	
Resistance [Re']	- Ω
Free inductance [Leb]	- mH
Bound inductance [Le]	- mH
Semi-inductance [Ke]	- SH
Shunt resistance [Rss]	- Ω

Mechanical Data	
Force Factor [BI]	- Tm
Moving mass [Mms]	- g
Compliance [Cms]	- mm/N
Mechanical resistance [Rms]	- kg/s
Admittance [Ams]	- mm/N

